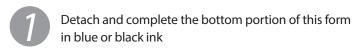
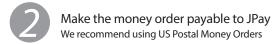


### **Money Order Deposit Form**

# **HOW TO**

#### **SEND A MONEY ORDER**

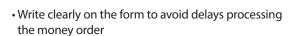




Place the money order and the Money Order Deposit Form in an envelope



### Make sure to...



- Not include any letters or notes with your payment because these will be discarded
- · Verify that your loved one's name and ID are entered correctly on the Money Order Deposit Form

Money orders will only be processed if you are on your loved one's Approved Sender List. If you are not on the Approved Sender List, JPay will return the money order to you

There is no fee for sending money via money order

Visit JPay.com/LegalAgreementsOut.aspx for Terms & Conditions. A JPay account is not needed to send money orders. Call 800-574-5729 if you need more information or assistance completing this form

## DID YOU **KNOW?**—

Money orders can take days to mail and process?

### There's a Better Way

Send money without a money order – and get the funds there the next day!\*



Sign up for your free account today

JPay Mobile

Free mobile app for Android and iPhone

800-574-5729

Toll-free phone number, 24/7

In-Person/Cash

MoneyGram® locations, including CVS & Walmart (Receive code 6142)

\* Some facilities do not process on holidays and weekends. Delivery timing subject to depositor verification





Jpay	Money Order Dep	osit Form		ALL FIELDS REQUIRED
Mail to: JPay, PO Box 531399, Miami Shores, FL 33153			Sender's Address	
Money Order Amount	– maximum \$999.99			
\$				
Inmate's ID	Inmate's State		-	
	IN		City	
Inmate's Full Name			State	Zip
			Email	
Your First Name Your Phot			ne Number	
			-	-
Your Last Name				